Appendix G Air Quality Monitoring Results

24-hour TSP Monitoring Results at Station E-A14a (Block B, Merit Industrial Centre)

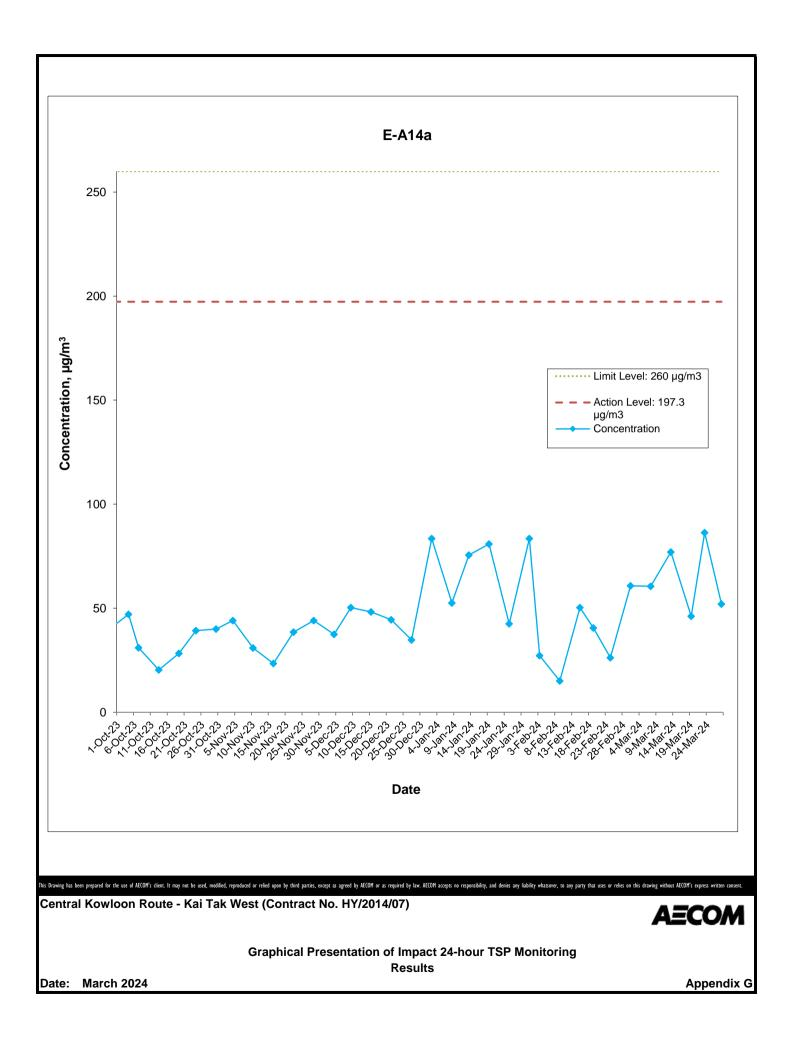
	Weather	Air	Atmospheric	Flow Rate	e (m³/min.)	Av. flow	Total vol.	Filter W	eight (g)	Particulate	Elaps	e Time	Sampling	Conc.
Date	Condition	Temp. (°C)	Pressure (hPa)	Initial	Final	(m ³ /min)	(m ³)	Initial	Final	weight(g)	Initial	Final	Time(hrs.)	(µg/m³)
1-Mar-24	Fine	13.3	1021.2	1.33	1.33	1.33	1921.0	2.7379	2.8546	0.1167	15498.06	15522.06	24.00	60.8
7-Mar-24	Fine	18.7	1016.6	1.33	1.33	1.33	1921.0	2.7379	2.8542	0.1163	15522.06	15546.06	24.00	60.5
13-Mar-24	Sunny	19.4	1018.6	1.33	1.33	1.33	1921.0	2.7424	2.8903	0.1479	15546.06	15570.06	24.00	77.0
19-Mar-24	Cloudy	21.2	1019.5	1.33	1.33	1.33	1921.0	2.7368	2.8254	0.0886	15570.06	15594.06	24.00	46.1
23-Mar-24	Fine	24.7	1012.8	1.33	1.33	1.33	1921.0	2.7358	2.9016	0.1658	15594.06	15618.06	24.00	86.3
28-Mar-24	Fine	24.7	1013.9	1.33	1.33	1.33	1921.0	2.7468	2.8467	0.0999	15618.06	15642.06	24.00	52.0
													Average	66.1
													Minimum	46.1

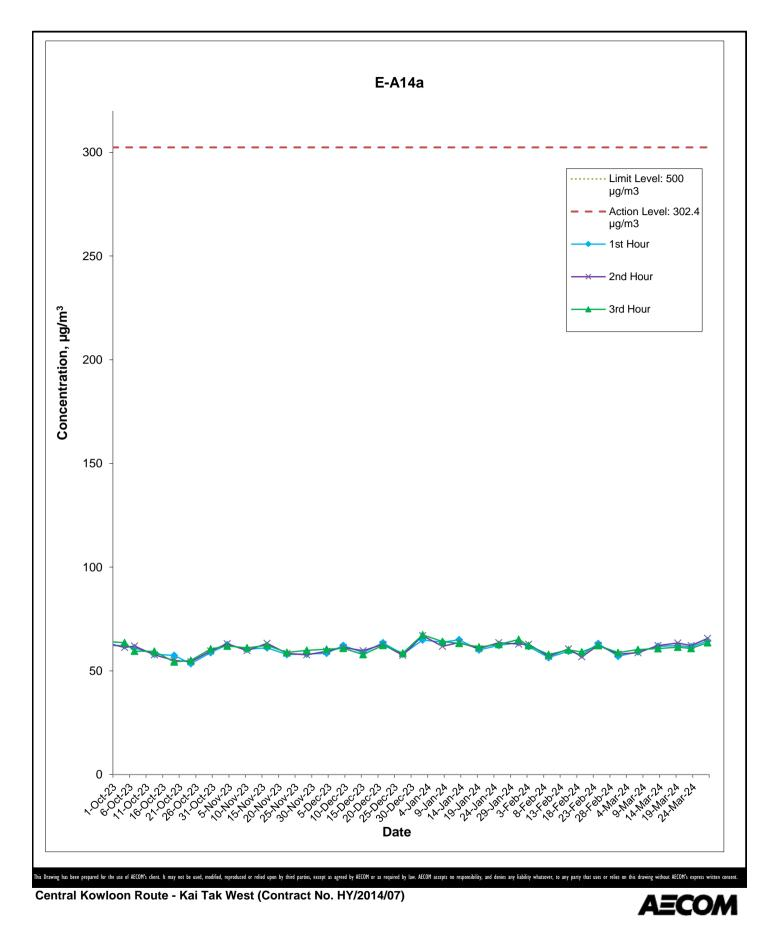
Maximum 86.3

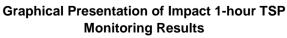
Appendix G Air Quality Monitoring Results

1-hour TSP Monitoring Results at Station E-A14a (Block B, Merit Industrial Centre)

	Start		1st Hour	2nd Hour	3rd Hour
	Time	Weather	Conc.	Conc.	Conc.
Date			(µg/m ³)	(µg/m ³)	(µg/m³)
1-Mar-24	13:00	Fine	57.0	58.1	58.8
7-Mar-24	13:05	Fine	59.2	58.7	60.3
13-Mar-24	11:05	Sunny	61.8	62.2	60.7
19-Mar-24	13:05	Cloudy	62.2	63.4	61.4
23-Mar-24	13:05	Fine	61.6	62.2	60.8
28-Mar-24	13:00	Fine	64.5	65.7	63.6
				Average	61.2
				Min	57.0
				Max	65.7

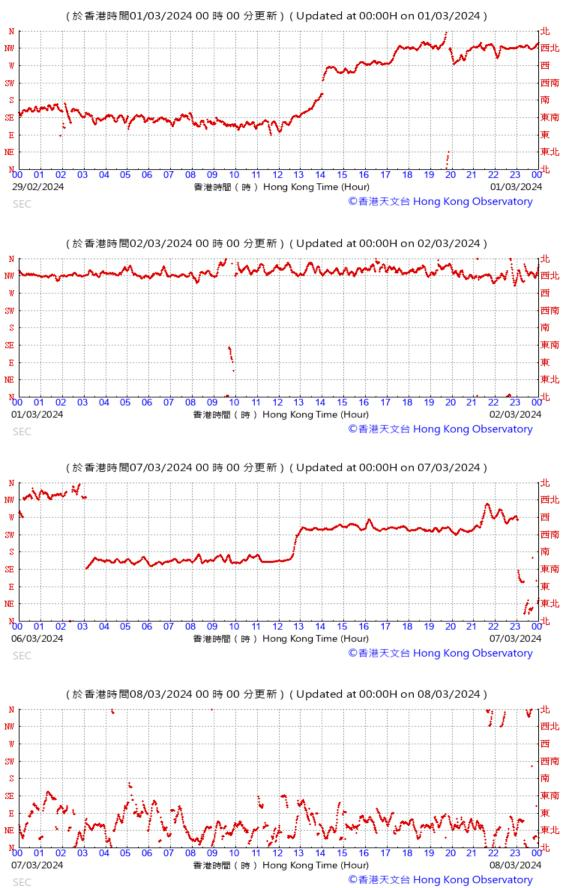


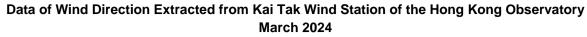


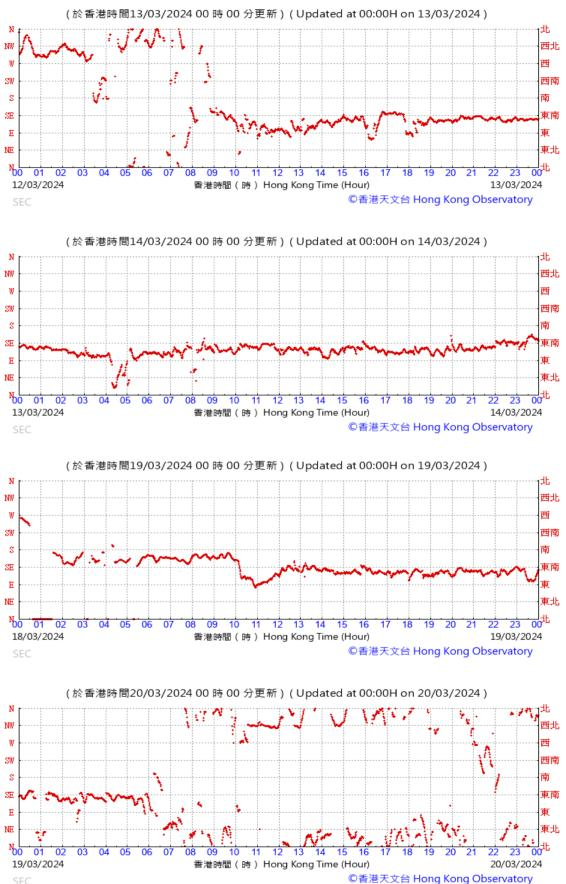


Date: March 2024

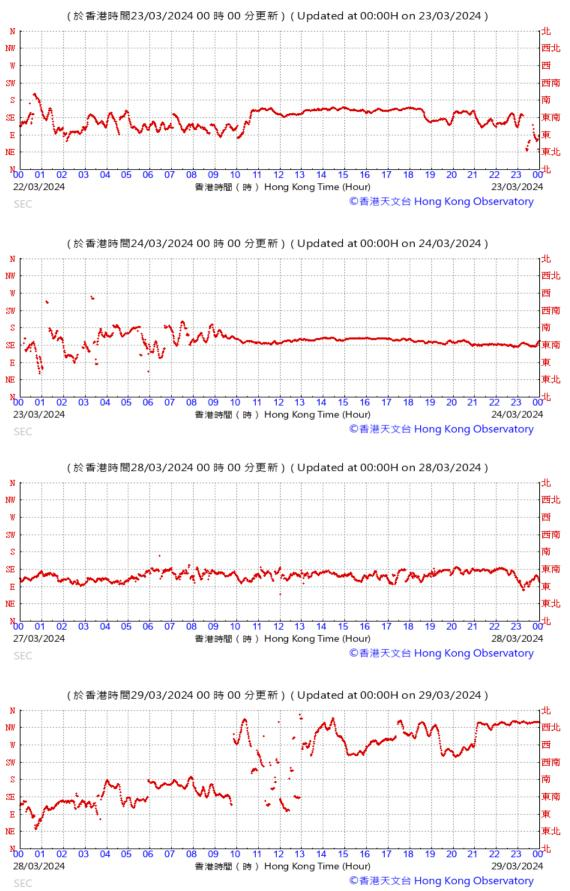
Data of Wind Direction Extracted from Kai Tak Wind Station of the Hong Kong Observatory March 2024

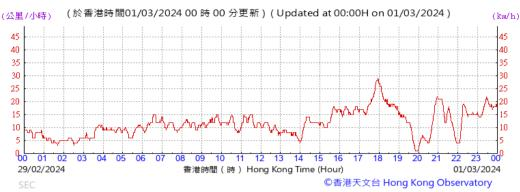




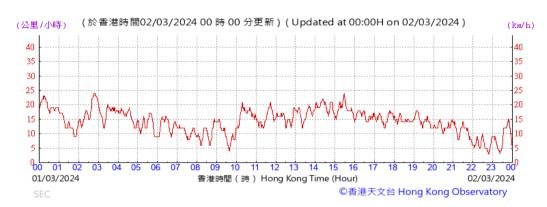


Data of Wind Direction Extracted from Kai Tak Wind Station of the Hong Kong Observatory March 2024

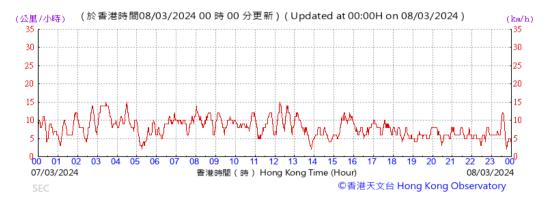


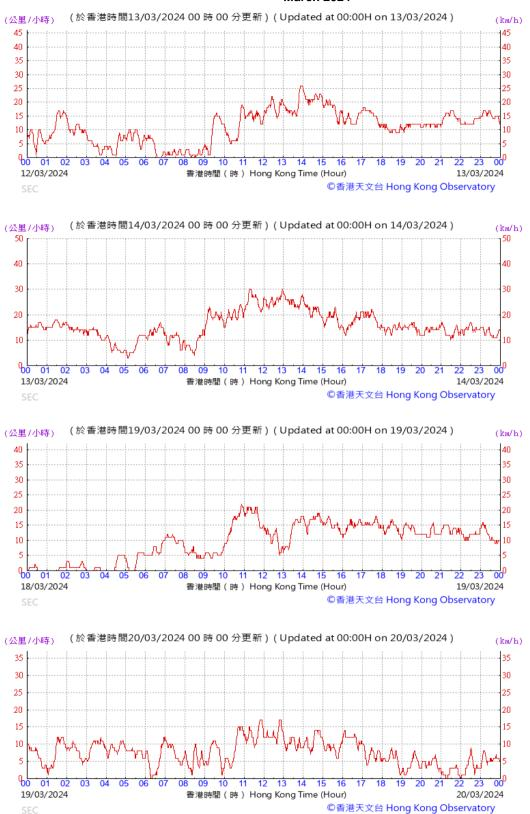


Data of Wind Speed Extracted from Kai Tak Wind Station of the Hong Kong Observatory March 2024

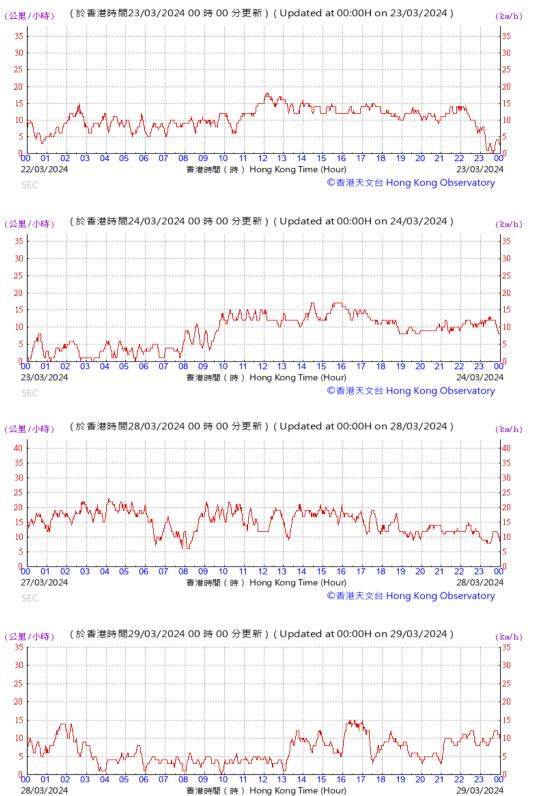








Data of Wind Speed Extracted from Kai Tak Wind Station of the Hong Kong Observatory March 2024



©香港天文台 Hong Kong Observatory

Data of Wind Speed Extracted from Kai Tak Wind Station of the Hong Kong Observatory March 2024